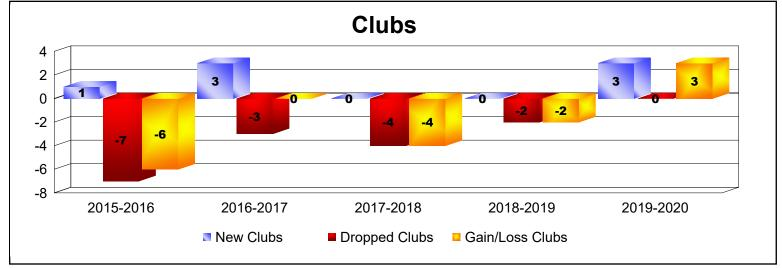
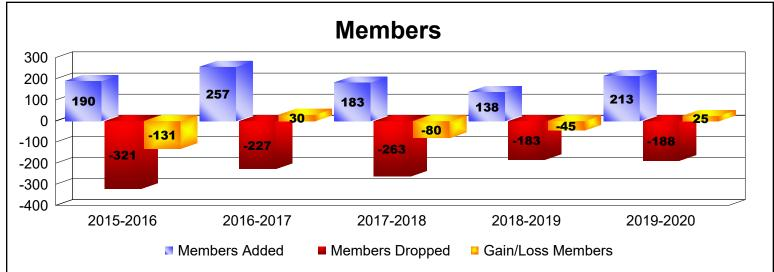
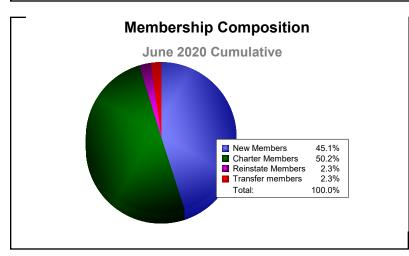
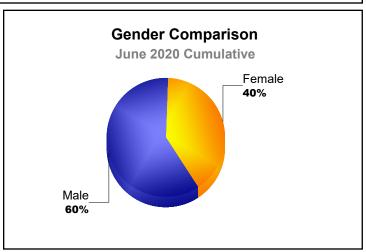
District 2 X2 As of June 2020 Cumulative

| Year | New Clubs | Dropped Clubs | Gain/ Loss Clubs | New Members | Charter Members | Reinstate Members | Transfer Members | Total Member Added | Total Members Dropped | Gain/ Loss Members |
|-----------|--------------|------------------|------------------------|----------------|--------------------|----------------------|---------------------|--------------------------|-----------------------------|--------------------------|
| 2015-2016 | 1 | -7 | -6 | 140 | 31 | 8 | 11 | 190 | -321 | -131 |
| 2016-2017 | 3 | -3 | 0 | 176 | 64 | 7 | 10 | 257 | -227 | 30 |
| 2017-2018 | 0 | -4 | -4 | 168 | 2 | 8 | 5 | 183 | -263 | -80 |
| 2018-2019 | 0 | -2 | -2 | 124 | 0 | 6 | 8 | 138 | -183 | -45 |
| 2019-2020 | 3 | 0 | 3 | 96 | 107 | 5 | 5 | 213 | -188 | 25 |
| Average | 1 | -3 | -2 | 141 | 41 | 7 | 8 | 196 | -236 | -40 |









MBR0065 Page 1 of 1 7/7/2020 3:49:03AM